Maidenhill School Knowledge Organiser

Year 10 - Term 5



Be kind, Aspire, Persevere, Achieve

Name: Tutor:

Planner – Term 5

Planner - Term 5	
	\sim

Week 1	Notes	Week 1	Notes
Monday 28 th April		Monday 12 th May	
Tuesday 29 th April	8.45am Geography 11.25am Maths (non-calculator)	Tuesday 13 th May	
Wednesday 30 th April	8.45am Biology 11am English Language	Wednesday 14 th May	District athletics
Thursday 1 st May	8.45am Chemistry 11.25am Maths (calculator)	Thursday 15 th May	
Friday 2 nd May		Friday 16 th May	
Week 2	Notes	Week 2	Notes
Monday 5 th May	No school – Bank Holiday	Monday 19 th May	
Tuesday 6 th May	8.45am Physics 11.25am History	Tuesday 20 th May	
Wednesday 7 th May	8.45am Option B 11.25am Option C	Wednesday 21 st May	
Thursday 8 th May		Thursday 22 nd May	

Self-certification / Out of lessons

Self-certification

Every student is entitled to self-certify to go to the toilet on 2 occasions each term, when they do not have a medical exemption (issued by school only, in conjunction with parents). This will equate to 12 opportunities a year.

Sign below and show to your teacher. If you have a reason that requires this page to be refreshed before the end of term, please speak to your Head of Year.


Date	Time	Student signature

Insert medical exemption here (Head of Year)
Raviaw/and data:

Student out of lesson record

Date and time	Reason	Staff signature

Have a problem? Worried about someone or something? Need someone to talk to? Scan the QR code and let us know.

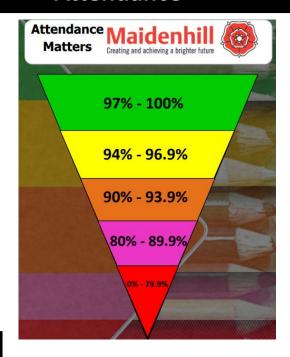



Attendance – Term 5

Attendance



Attendance Groups Green Expected Attendance Yellow Risk of Underachievement Amber Serious Risk of Underachievement Pink Severe Risk of Underachievement (PA) Red Extreme Risk (PA)





Personal Attendance Record

Week	Monday	Tuesday	Wednesday	Thursday	Friday	%	Colour	1 1
1								
2								
3								
4								4

Agreement

Home School Agreement and uniform expectations

As a student of the school I will:

- · Attend school every day and on time
- Represent the school in a positive way on my way to and from school
- Wear the correct school uniform smartly at all times
- Ensure I have downloaded the ClassCharts app and actively use the platform so that I am up to date with notifications regarding my behaviour, attendance, homework and detentions
- Follow the "Maidenhill Expectations" for all students regarding their Behaviour for Learning and uphold the school's expectations to 'Be kind, Aspire, Persevere and Achieve'
- Not use my mobile phone in school
- Go to reception if I need to contact home
- Be polite and considerate to all members of the school community
- Ensure that my behaviour has a positive impact on other students' learning and progress
- Refuse to take part in bullying or anti-social behaviour, including on social media
- Take responsibility for my own learning and actively participate in lessons
- Actively seek ways to improve my work and respond effectively to feedback
- Complete all my classwork and homework to the best of my ability and on time
- Respect the environment of the school and its neighbourhood, and help to keep it clean and tidy, free from litter and graffiti
- Represent the school in a positive way in the local community and when participating in school activities or visits, and on social media
- Talk with my parent(s)/carer(s) and school staff about any concerns in school
- Pass any written correspondence to my parents'/carers' on the day they are issued
- Interact positively with any school social media platforms.

Student Signature

Maidenhill Uniform

- Maidenhill school blazer needed at all times
- Maidenhill school tie
- Long or short sleeved plain white shirt, tucked in when in the school building
- Plain black, smart, tailored trousers
- Footwear should be a shoe and not a boot, and entirely black
- White, grey or black socks with no logos
- Black or nude tights. No patterns.
- Optional
 - Maidenhill skirt
 - · Maidenhill shorts
 - Simple black belt
 - · Maidenhill jumper



- Jewellery must be easily removed for practical lessons. Earrings must be studs and not dangle. Necklaces should be underneath the shirt
- Make-up should be discreet
- Hair must not be of extreme style or colour. Long hair should be tied back for health and safety reasons in certain subjects





Maidenhill PE Uniform

- Red Maidenhill PE polo shirt
- Red Maidenhill hooded jumper
- Optional Rugby shirt
- Options for the lower half:
 - Plain black shorts with no logos
 - Black tracksuit bottoms with no logos
 - Maidenhill leggings
 - Maidenhill Skort
 - Plain black leggings with no logos



- White or black
- Red needed for all fixtures



- Suitable trainers
- Optional studded boots for football/rugby





Date	Item	Number	Returned



Equipment and acceptable use of the school ICT facilities

Equipment

You should be fully equipped for every lesson. Make sure you have the correct books for each lesson. It is always a good idea to pack your school bag the night before. Remember to check you timetable first. Here is a useful checklist.

Essential requirements

- ☐ At least 2 black pens
- ☐ 2 pencils and 2 x 2b or 4b pencils for Art, Design and Nutrition
- ☐ Ruler
- ☐ Rubber
- ☐ Pencil Sharpener
- Scientific calculator
- ☐ Colouring pencils and/or colouring pens
- ☐ Headphones for music
- ☐ PE kit to be worn on days with PE or dance

Student property

You are expected to have your clothing marked with your name and, wherever possible, all other items of property which you are expected to bring to school with you such as bags, pencil cases and PE kit named too.

Money, bus passes and other similar items of value should always be carried with you and never left in bags around the school at break and lunchtimes.

You have the opportunity, if you wish, to hand valuables to a teacher before PE and arrangements will be made for safe keeping. The changing rooms are not always locked during lessons. If you do not do this, the school cannot guarantee full security for your property.

Network rules

Never share your password with anyone – not even your best friend – if you suspect that someone knows it, change it or see an ICT technician as soon as possible

Never share your user area with anyone – email files to a friend or home as an attachment, or use Office 365 "One Drive"

Always log off before leaving a computer

Never tamper with ICT equipment, if your PC or laptop is damaged or not working properly, please inform a member of staff immediately. DO NOT disconnect, reconnect or move or swap any cables at any time

Never give a stranger any information about you or your home

Always communicate with strangers politely – ask a teacher to check before sending **Don't suffer bullying** – report and give a printout of any email or other material that offends you to a teacher

Avoid the spreading of computer viruses – from the internet or home. Keep your home virus checking software up to date

Do not attempt to download or install software – use only the software provided

Always give credit for information obtained from the internet

Do not eat or drink close to electronic equipment or in any computer room

Use your printing credits with care – extra print credits in any one week can only be obtained through the permission of a teacher whose work you need to print

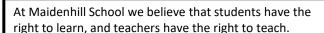
The use of the internet at school must be in support of learning. The use of all chat systems is strictly forbidden. Inappropriate use will result in access being withdrawn. A log of all internet access and activity is monitored throughout the day by the network staff so misuse of the system can be quickly identified and dealt with.

To access email from home, log on rmunify.com. School emails should only be used to communicate with staff/students about school related matters. You can also speak with staff via the message function on ClassCharts.

Visit the website 'thinkyouknow' for essential and excellent advice on using the internet safely outside of school.



Behaviour for Learning



When you make good choices and follow the rules, you will be rewarded.

Rewards

You can collect positive reward points in lessons and for completing quality homework. Rewards can be spent in the reward shop at the end of each term on vouchers, chocolate, stationery and much more! We have end of term rewards and end of year rewards in the form of our activities week, all to recognise the positivity and hard work you show each and every day.

If you make poor choices and do not follow the rules, then a clear set of consequences will follow.

Consequences

C2 – This is a verbal warning

C3 – Issued with a BFL detention of 40mins

C3r – This is when you are sent out of a lesson, and you must move to the referral room. You will be issued with a 55mins detention. Those students that are removed from lesson five times in a term, will then receive a 1 day internal isolation in the refocus room for every subsequent C3r. This will be reset at the start of the next term.

C4 - Isolation in the refocus room

C4e - Educated off site at an alternative provision

C5 - Fixed term suspension

Be kind, Aspire, Persevere, Achieve

C5 Exclusions

If a student receives a C5 they will be excluded from school for a fixed period of time.

Incidents for which a students may be excluded include:

- In possession, under the influence of or dealing in illegal drugs. This also extends to alcohol and other toxic substances
- Serious physical or verbal aggression towards others
- Serious rudeness, defiance, threatening behaviour or inappropriate language towards a member of the school staff
- Anti-social behaviour such as theft or damage to property
- A build-up of incidents which are unacceptable and contravene school standards
- Repeated disruption and defiance which has disturbed the learning of other students
- Persistent poor behaviour

If a student persistently behaves in an unacceptable manner, this could lead to a permanent exclusion.

In exceptional circumstances, it is appropriate for the Headteacher to permanently exclude a student for a first offence. These might include such things as:

- Serious actual or threatened violence against another individual
- Sexual abuse or assault
- Supplying an illegal drug
- Carrying an offensive weapon

The school can take no responsibility for valuable items brought into school by students (so students are advised not to bring in expensive items).



- The following items are not allowed to be brought into school: •
- Alcohol and drugs
- Knives and other weapons
- Fireworks
- Cigarettes/e-cigarettes, vapes, tobacco, matches and lighters

Smoking is not permitted in school or on the way to and from school. Students found to be smoking/vaping or in possession of smoking/vaping equipment will receive a significant sanction.



- Aerosols
- Illegal substances
- Energy/fizzy drinks



3ullying

Bullying

What is bullying?

Bullying is when one person or a group of people deliberately hurt, threaten or frighten someone over a period of time. It can be physical; like punching or kicking, or emotional like teasing or calling names.



Bullying includes repeated:

- Hitting
- Insults
- Cruel nicknames
- Making threats
- Isolating someone
- · Damaging, taking or hiding property
- Writing or telling lies about someone
- · Sending cruel text messages, video messages or emails
- Spreading rumours
- Being unfriendly and turning others against someone
- Posting inappropriate comments on websites and social media

If you are being bullied, do not suffer in silence:

- Be firm look the bully in the eye and tell them to stop
- Get away from the situation as quickly as possible
- Tell an adult, peer or friend what has happened, straight away
- If you are scared to tell someone, get a friend to go with you
- Keep on speaking up until someone listens
- Don't blame yourself for what has happened

When you are talking about bullying, be clear about:

Types

Physical

Cyber

Verbal

Emotional

Prejudice based

- When it started
- · What has happened to you
- · How often it has happened
- · Who was involved
- Who saw what was happening
- Where and when it happened
- · What you have already done about it

If you are being bullied, you can expect that:

- You will be listened to and taken seriously
- Action will be taken to help stop the bullying
- You will be involved in the process of deciding what action to take to stop the bullying and any worries that you may have will be listened to and respected
- You will be given the opportunity to talk about the way that the bullying has made you feel and to find strategies to deal with these feelings and to understand and cope with bullying behaviour
- If you are ever in fear of your physical safety, staff will take immediate action to keep you safe

2400	7 7 7 7 7	20014	1	20,70		21410
Date	Period/s	Start time subject	naject	Duration Location		SEND
Tuesday, 29 April	1&2	8.45	Geography	1h45	1h45 Sports Hall	CR5
	3&4	11.25	Maths (<i>Non-calculator</i>)	1h30	1h30 Sports Hall	CR5
Wednesday, 30 April	182	8.45	Science (<i>Biology</i>)	1h15 1h45	Sports Hall	CR5
	3&4	11.00	English Language	2h00	Sports Hall	CR5
Thursday, 1 May	182	8.45	Science (Chemistry)	1h15 1h45	Sports Hall	CR5
	3&4	11.25	Maths (<i>Calculator</i>)	1h30	Sports Hall	CR5
Tuesday, 6 May	182	8.45	Science (Physics)	1h15 1h45	Sports Hall	CR5
	3&4	11.25	History (Weimar and Nazi Germany)	1h20	1h20 Sports Hall	CR5
Wednesday, 7 May	182	8.45	Option B		Sports Hall	CR5
			Busines s Studies	1h45		
			Food & Nut	1h45		
			DT Statistics	1h45 1h30		
	38,4	11 25	Ontion		Sporte Hall	CR5
	3) 	Business	1h45		
			Dance	1h30		
			Religious Studies	1h00		
Thursday, 8 May	4&5	12.25	Music	1115	Classroom	
Monday, 12 May	2	10.05	Option D		Classroom	
			IMedia			
			French Listening	0h45		
			History (American West)	0h50		
Tuesday, 13 May	1	9.05	Option A		Classroom	
			French (<i>Listening</i>)	0h35		
			History (American West)	0h50		
			Computer Science	1h45		
Wednesday, 14 May	1&2	8.45	Option B		Classroom	
			Art (Drawing Task)	2h00		
	2	14.00	Option A			
			French (<i>Reading</i>)	0940		
Friday, 16 May	4	12.25	Option D		Classroom	
			French (<i>Reading</i>)	0940		
Monday, 19 May	3&4	11.25	Option D		Classroom	
			French (Writing)	1h30		
			PE	1h15		
Tuesday, 20 May	1&2	9.05	Option A		Classroom	
			French (<i>Writing</i>)	1h30		

Internal Exam Timetable



Term Time Revision Timetable Example



It's a good idea to create a revision timetable to help you make the most of your time and to ensure you've scheduled time for rest and play as well as for homework and revision. Everyone's timetable will be different, but below is an example to give you some inspiration. There is then a bank template for each week this term. (Then two more for Easter!)

TIME	MONDAY	TUESDAY	WEDNESDAY	THURSDAY	FRIDAY	TIME	SATURDAY	SUNDAY
8:30AM -4PM	SCHOOL	SCHOOL	SCHOOL	SCHOOL	SCHOOL	9AM— 10AM	BREAKFAST/ SHOWER	BREAKFAST/ SHOWER
4PM- 5PM	HOMEWORK	TV/ GAMING/ SOCIAL MEDIA	HOMEWORK	TV/ GAMING/ SOCIAL MEDIA	HOMEWORK	10 AM- 11 AM	REVISION - ENGLISH	REVISION - SCIENCE
5PM- 6PM	DINNER	DINNER	DINNER	DINNER	DINNER	11AM- 1PM	SEEING FRIENDS/ LUNCH	SPORT/ LUNCH
6РМ- 1РМ	REVISION - GEOGRAPHY	HOMEWORK	REVISION - HISTORY	REVISION - FRENCH	REVISION - SCIENCE	1PM- 3PM	REVISION - MATHS	REVISION — FLASH CARDS
7PM- 8PM	REVISION - MATHS	REVISION - ENGLISH	FREE TIME	HOMEWORK	FREE TIME	3PM- 5PM	OUT WITH FAMILY	SPORT/ TV/ GAMING
8PM- 9PM	FREE TIME/ SHOWER	FREE TIME/ SHOWER	FREE TIME/ SHOWER	FREE TIME/ SHOWER	FREE TIME/ SHOWER	6PM- 8PM	DINNER/ FREE TIME	DINNER/ FREE TIME

Term Time Revision Timetable



TIME	MONDAY	TUESDAY	WEDNESDAY	THURSDAY	FRIDAY	TIME	SATURDAY	SUNDAY

Term Time Revision Timetable



TIME	MONDAY	TUESDAY	WEDNESDAY	THURSDAY	FRIDAY	TIME	SATURDAY	SUNDAY



